







CONTENTS

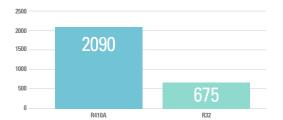
COMFORT REINVENTED	
CORA	
SUPER MULTI NX	
MOBILE CONTROLLER	1
THE SENSITIVE CHOICE	
PRODUCT SPECIFICATIONS	1
EEATURES CHECKLIST	1

COMFORT REINVENTED

For over 90 years, Daikin has invested heavily in Research and Development to deliver more effective climate control for you and your family. Daikin technologies help make Daikin air conditioners energy efficient, powerful, reliable and easy to use.

Here are some examples of the innovative technology you can find in your Daikin split system.

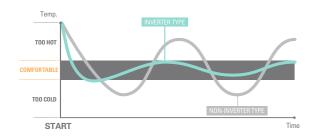
GLOBAL WARMING POTENTIAL



R32 REFRIGERANT

All Daikin wall mounted split systems use R32 refrigerant. With a lower global warming potential and a higher refrigeration potential than refrigerants such as R410A, R32 systems can deliver more efficient cooling and heating with less risk of harm to the environment.

LESS TEMPERATURE FLUCTUATION



INVERTERTECHNOLOGY

An inverter system works like the accelerator of a car, gently increasing or decreasing power. They reach the desired temperature quicker and steadily maintain it without fluctuations. That means uninterrupted comfort and significant savings on running costs.

Neodymium Magnet Ferrite Magnet 10x Stronger

RELUCTANCE DC MOTOR

Our outdoor units incorporates Daikin's Reluctance DC motors. These motors which drive our compressors, utilise the magnetic torque of neodymium magnets in conjunction with reluctance torque, which can boost efficiency by up to 40% more than conventional motors.



COANDA AIRFLOW TECHNOLOGY

INTELLIGENT EYE SENSOR Area 2 Area 1



STYLED TO PERFORM



R32 REFRIGERANT

R32 is the next generation in refrigerants with 66% lower 'Global Warming Potential Factor' than R410A providing less risk of harm to the environment.



COANDA AIRFLOW

Discharge louvres are specially designed to stream air upwards along the ceiling for longer throws and delivering rapid cooling and even temperature distribution in the occupied space.



INVERTER POWERFUL OPERATION

Push the POWERFUL button on the remote control and you'll be relieved with a cooling or heating boost for a 20 minute period, even if the unit's already operating at high capacity.



INTELLIGENT COMFORT

The New 2-Area Intelligent Eye* is so clever it can now either direct airflow towards you or away from you for draught free comfort. If the room is unoccupied the unit will automatically enable energy saving operations.



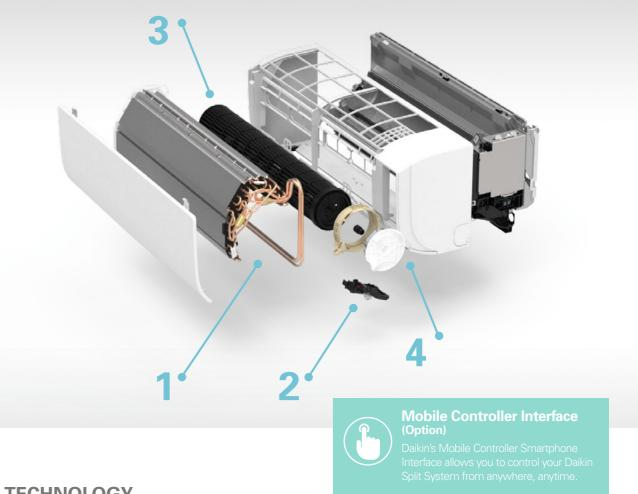
PRECISION CONTROL

For even greater precision and control, you can now set your room temperature in increments of 0.5°C to ensure optimal comfort conditions all year round.



AIR PURIFICATION

Each model is fitted with a titanium apatite deodorising air purification filter that traps microscopic particles, decomposes odours and even deactivates bacteria.



TECHNOLOGY

1. REDESIGNED HEAT EXCHANGER

Slit type fin design with Ø5mm piping increases heat exchange area for improved capacity output and energy performance.

2. NEW 2-AREA INTELLIGENT EYE

Gives you the option to direct airflow either towards or away from you for draught free comfort. If no occupation is detected, the air conditioner operates in energy saving mode.

3. CROSS FLOW FAN

Large diameter rotor with aerofoil blade design delivers larger volumes of air more quietly than ever before.

4. NEW ODM MOTOR

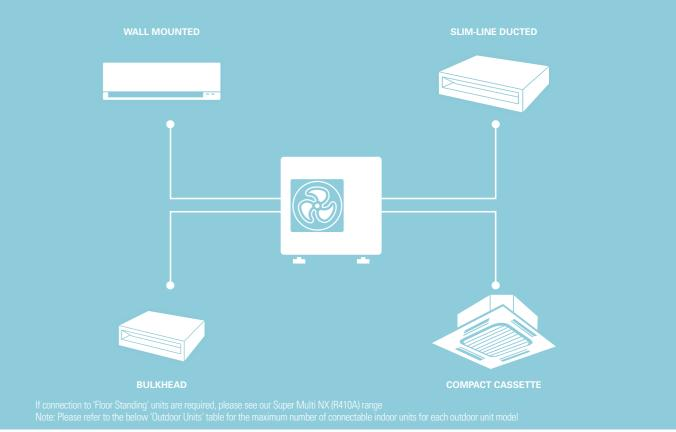
Compact 10 pole DC outer diameter rotor motor delivers higher torque more efficiently.

ENERGY RATING

CLASS	20	25	35	46	50
STAR RATING COOL	****	****	***	***	****
	60	71	85	95	l
	***	***	**	**	



INDOOR UNIT TYPES



MAKE EVERY ROOM A COMFORT ZONE



R32 REFRIGERANT

R32 is the next generation in refrigerants with 66% lower 'Global Warming Potential Factor' than R410A providing less risk of harm to the environment.



PRIORITY ROOM SETTING

The feature allows you to shift up to 50% capacity from the other rooms to your priority room when required for rapid cooling or heating of that space.



HEAT PLUS

Rapidly warms up the room with 60°C discharge temperature for 30 minutes. This can only be activated on wall mounted units for a single room.



TRULY VERSATILE

As many as 5 indoor units can be connected to a single outdoor unit combined with a broad selection of indoor units ranging from wall mounted, bulkhead, ducted and cassettes.



INDIVIDUAL COMFORT

Each indoor unit can be individually controlled, scheduled and set to the desired room temperature ensuring optimal comfort for all occupants in the household at anytime.



INTELLIGENT COMFORT

Wall mounted indoor units feature Daikin's 2-Area Intelligent Eye human sensor that ensures draught free comfort and automatically enables energy saving operations when the room is unoccupied.

INDOOR AND OUTDOOR UNIT RANGE

INDOOR UNITS										
TVDE	MODEL	CAPACITY CLASS								
ТҮРЕ	MODEL	20	25	35		50	60	71	85	95
Wall Mounted	CTKM-RVMA	√	√	√	√	√	√	√	×	×
Compact Cassette	FFA-RV1A	×	✓	√	×	✓	√	×	×	x
Bulkhead - 900/1,100mm Width	CDXM-RVMA	x	√	√	×	√	√	√	×	x
Bulkhead Compact - 700mm Width	CDXP-RVMA	×	√	√	×	x	x	x	x	×
Slim-Line Ducted - 245mm Height, Max ESP: 150Pa	FMA-RVMA	x	x	x	x	√	√	√	x	×

OUTDOOR UNITS					
MAXIMUM CONNECTABLE INDOOR UNITS	MODEL	CAPACITY (KW)			
Up to 3 Indoor Units	3MKM52RVMA	5.2			
Up to 4 Indoor Units	4MKM68RVMA	6.8			
Op to 4 indoor onits	4MKM80RVMA	8.0			
Up to 5 Indoor Units	5MKM100RVMA	10.0			

Please see Super Multi NX (R32) brochure for full details and specifications



WI-FI CONTROL FOR YOUR DAIKIN WALL MOUNTED SPLIT

Mobile Controller puts your air conditioner's frequently used functions at your fingertips with an easy to use app. In conjunction with Daikin's BRP072C42 wireless LAN adaptor*, the easy to use Mobile Controller app lets you use your smartphone or tablet to operate your Daikin wall mounted air conditioning unit via Wi-Fi or the internet.

THREE WAYS TO CONNECT

1. DIRECT CONNECTION

For locations without a Wi-Fi network, the app can wirelessly connect directly to the a wireless LAN adaptor equipped air conditioner, when in range.

2. WI-FI CONNECTION

A LAN equipped air conditioner can easily be joined to a local Wi-Fi network. Once connected, the system can be controlled from any networked Android or iOS device.

3. INTERNET CONNECTION

Monitor and control your system from virtually anywhere, adjusting temperature and setting for a comfortable environment ready for when you arrive home. With no subscription costs from Daikin, all you need is a permanent internet connection for your Wi-Fi network, and an internet connection for your phone or tablet.

FEATURES

FUNCTION	CORA
Start/stop operation	✓
Set operation mode: Auto/Cool/Heat/Fan/Dry	√
Set temperature operation	✓
Set fan speed	×
Set airflow direction	×
Show room temperature	✓
Show outdoor temperature	✓
Error notification	✓
Set weekly schedule: - Start/stop operation - Select operation mode - Set temperature Maximum 4 actions per day	✓
Child lock	x
Password setting	√

The Mobile Controller app is available for download, free from the Apple App Store or Google Play.

To download the Mobile Controller app, search 'Daikin Mobile Controller' in the Apple App Store or Google Play. It will appear as Mobile Controller app once downloaded.



We're proud of our innovations. So we're pleased to announce that Daikin is the only Split System to receive approval from the National Asthma Council Australia. They introduced the Sensitive Choice® program to help identify products better suited for people who suffer from asthma and allergies. Daikin Split Systems and Air Purifiers are recognised by the Sensitive Choice® program, and carry the Blue Butterfly symbol.

DAIKIN CARES FOR YOUR AIR

All Daikin Split Systems and Air Purifiers are designed with an air-purifying filter. Many are fitted with a more advanced Titanium Apatite Deodorising Air Purification filter. These filters not only trap most microscopic airborne particles, but also assist to decompose odours, absorb and deactivate bacteria. Music to the ears of every sensitive nose.



PRODUCT SPECIFICATION

Cora - Cooling Only

PRODUCT SPECIFICATION

Cora - Cooling Only







20-71 CLASS

INDOOR UNIT		FTKM20QVMA	FTKM25QVMA	FTKM35QVMA	FTKM46QVMA	FTKM50QVMA	FTKM60QVMA	FTKM71QVMA	
OUTDOOR UNIT		RKM20QVMA	RKM25QVMA	RKM35QVMA	RKM46QVMA	RKM50QVMA	RKM60QVMA	RKM71QVMA	
Rated Capacity	Cool (kW)	2.0	2.5	3.5	4.6	5.0	6.0	7.1	
Capacity Range	Cool (kW)	0.9-2.8	0.9-3.7	0.9-4.2	0.9-5.5	1.1-6.7	1.1-7.5	2.0-8.9	
Indoor Airflow Rate (H)	Cool (I/s)	152	167	175	203	267	310	310	
Indoor Fan Speeds				5 ste	ps, quiet and autor	natic			
Energy Label/Star Ratings	Cool	5	5	3.5	3	4	3	2.5	
Front Panel Colour					White				
Power Supply				1 μ	hase, 220-240V, 50	Hz			
Power Input (Rated)	Cool (kW)	0.40	0.49	0.81	1.20	1.14	1.52	1.93	
E.E.R	Cool	5.00	5.10	4.32	3.83	4.39	3.95	3.68	
A.E.E.R	Cool	4.82	4.95	4.20	3.79	4.33	3.91	3.53	
Di(IL-M/-D)	285x770x223				295x990x263				
Dimensions (HxWxD)	Outdoor (mm)		550x675x284			695x930x350			
M/-i-l-t	Indoor (kg)	9	9	9	9	13	13	13	
Weight	Outdoor (kg)	28	30	30	51	54	54	60	
Compressor Type		Hermetically Sealed Swing Type							
Refrigerant Type					R32				
Max Pipe Length	(m)	20	20	20	30	30	30	30	
Max Level Difference	(m)	15	15	15	20	20	20	20	
Dina Circa	Liquid (mm)	6.4	6.4	6.4	6.4	6.4	6.4	6.4	
Pipe Sizes	Gas (mm)	9.5	9.5	9.5	12.7	12.7	12.7	15.9	
Outdoor Operating Range	Cool (°CDB)	-10 to 46			-10 to 46				
Indoor Sound Level (H/SL)	Cool (dBA)	38/19	40/19	42/19	44/26	45/28	48/29	49/30	
Outdoor Sound Level (H/SL)	Cool (dBA)	46/43	47/43	49/44	47/44	47/44	49/45	53/49	
Outdoor EPA Sound Power Level (H)	Cool (dBA)	58	59	61	59	59	61	65	







	\cup L	

INDOOR UNIT		FTKM85PAVMA	FTKM95PAVMA		
OUTDOOR UNIT		RKM85PAVMA	RKM95PAVMA		
Rated Capacity	Cool (kW)	8.5	9.4		
Capacity Range	Cool (kW)	2.0-10.5	2.0-11.2		
Indoor Airflow Rate (H)	Cool (I/s)	360	383		
Indoor Fan Speeds		5 steps, quiet a	and automatic		
Energy Label/Star Ratings	Cool	2	2		
Front Panel Colour		Wh	nite		
Power Supply		1 phase, 220	0-240V, 50Hz		
Power Input (Rated)	Cool (kW)	2.52	2.88		
E.E.R	Cool	3.37	3.26		
A.E.E.R	Cool	3.37	3.26		
D: (II M/ D)	Indoor (mm)	340x1200x259			
Dimensions (HxWxD) Outdoor (mm)		990x940x320			
14/ : 1 :	Indoor (kg)	17	17		
Weight	Outdoor (kg)	73	73		
Compressor Type		Hermetically Sealed Swing Type			
Refrigerant Type		R:	32		
Max Pipe Length	(m)	30	30		
Max Level Difference	(m)	20	20		
D: 0:	Liquid (mm)	6.4	6.4		
Pipe Sizes	Gas (mm)	15.9	15.9		
Outdoor Operating Range	Cool (°CDB)	-10 t	to 46		
Indoor Sound Level (H/SL)	Cool (dBA)	51/38	53/38		
Outdoor Sound Level (H/SL)	Cool (dBA)	55/52 56/52			
Outdoor EPA Sound Power Level (H)	Cool (dBA)	67	68		

Please refer to notes on page 14

FEATURES CHECKLIST

	CORA
Cooling only	FTKM20QVMA FTKM25QVMA FTKM35QVMA FTKM46QVMA FTKM50QVMA FTKM60QVMA FTKM60QVMA FTKM71QVMA FTKM85PAVMA FTKM85PAVMA
DC Inverter	✓
PAM Control	✓
Standby Power Function	✓
Power-Airflow Flaps	√1
Power-Airflow Dual Flaps	√2
Vertical Auto-Swing (up and down)	✓
Horizontal Auto-Swing (right and left)	✓
3-D Airflow	✓
Vertical Airflow	
Circulation Airflow	
Breeze Airflow	
Comfortable Airflow	✓
Indoor Unit Quiet Operation	✓
Outdoor Unit Quiet Operation	✓
Intelligent Eye	√2
2-Area Intelligent Eye	
New 2-Area Intelligent Eye	√1
Grid Eye Sensor	
Automatic Operation	✓
Program Dry Function	✓
Auto Fan Speed	✓
Hot Start	✓
Titanium Apatite Deodorising Filter	✓
Air-Purifying Filter	✓
Flash Streamer Technology	
Econo Mode	✓
Radiant Mode	
Powerful Operation	✓
LCD Wireless Remote Control	✓
Indoor Unit On/Off Switch	√
24-Hour On/Off Timer	✓
Countdown Off Timer	
Quick Heating Timer	
Weekly Timer	✓
Night Set Mode	✓
Auto-Restart after Power Failure	√
Self Diagnosis with Digital Display Anticorrosion Treatment of Outdoor Heat Exchanger Fin	✓ ✓
Demand Enabled Response (DRED)	√4
Wireless LAN Connection	√5
0.5°C Step Room Temperature Control	√3
portation of the state of the s	

- 1 Only available for 2.0-4.6 kW Class 2 Only available for 5.0-9.4 kW Class
- Only available for 2.0-7.1 kW Class
- 4 Optional Accessory
- 5 Optional Accessory, Remote Control PCB also required for 20-71 Class. (BRP067A42 for 20-46 Class, BRP980B42 for 50-71 Class)

i. The Rated Capacity, Power Input and Running Current are determined under conditions T1 (cooling) or H1 (heating) of AS/NZS 3823.1.1

Cooling: Indoor temp: 27°CDB/19°CWB
Outdoor temp: 35°CDB/24°CWB Heating: Indoor temp: 20°CDB/15°CWB Outdoor temp: 7°CDB/6°CWB

- ii. The cooling (or heating) output capacity will be reduced below the rated value as the outdoor temperature approaches the maximum (or minimum) outdoor temperature operating range limit.
- iii. Indoor and outdoor unit sound levels are determined in an anechoic chamber at a distance of 1 metre from the front of the unit. They are normally higher during actual operation due to ambient conditions.
- iv. Inverter air conditioners do not have a current surge during start up. The compressor start current of an inverter air conditioner is typically lower than specified running current.
- v. The specifications, designs and information in this brochure are subject to change without notice. Unit colours shown are as close as possible to actual unit colours. Colours depicted in this brochure may vary slighty.



ASSUMPTIONS



Daikin Australia Pty Limited (ISO 14001) CEM 20437 October 27, 2006 Sydney, Brisbane, Adelaide, Melbourne, Perth



Industrial System and Chiller Products Manufacturing Div (ISO 9001) JOA-0495 May 16, 1994 (Yodogawa Plant and Kanaoka Factory and Kishiwada Factory)



CONTACT



